2019 Montana Youth Risk Behavior Survey



Driver Education Program Report

By School Classification

Youth Risk Behavior Survey Program Health Enhancement and Safety Division September 2019

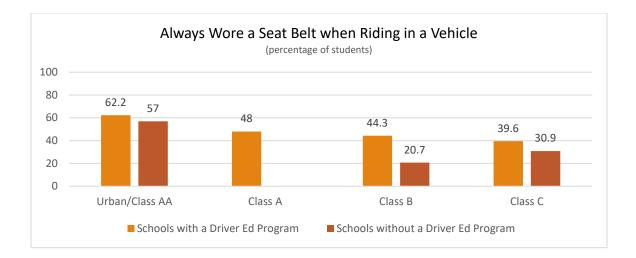


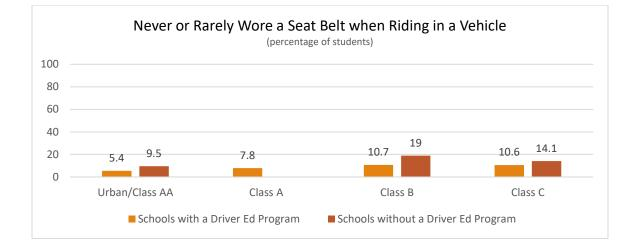
Report Purpose

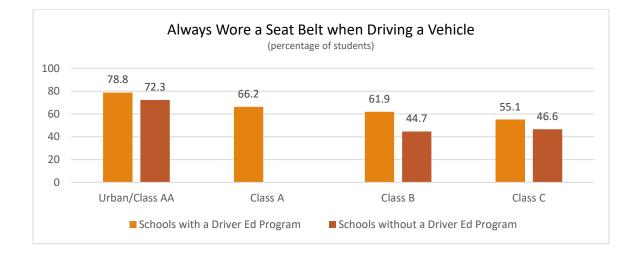
The purpose of this report was to analyze data from the vehicle-related questions asked on the 2019 Montana Youth Risk Behavior Survey; using the variables of school classification (Urban/AA, Class A, B and C) and whether or not the school offers a Driver Education program to determine variances in health risk behaviors.

	Schools with a Driver Education Program				Schools without a Driver Education Program			
	Urban				Urban			
Topic/Percentage of students	AA	Α	В	С	AA	Α	В	С
Always wore a seat belt when riding in a vehicle	62.2	48.0	44.3	39.6	57.0	*	20.7	30.9
Never or rarely wore a seat belt when riding in a vehicle	5.4	7.8	10.7	10.6	9.5	*	19.0	14.1
Always wore a seat belt when driving a vehicle	78.8	66.2	61.9	55.1	72.3	*	44.7	46.6
Never or rarely wore a seat belt when driving a vehicle	4.5	9.7	10.4	10.2	6.3	*	14.6	9.7
Rode with a driver who had been drinking alcohol/past 30 days	20.0	18.6	19.2	20.0	11.6	*	27.8	19.6
Drove when they had been drinking alcohol/past 30 days	9.8	7.9	8.8	9.5	3.5	*	19.1	6.8
Texted or e-mailed while driving/past 30 days	58.5	55.1	53.9	54.2	60.4	*	35.5	50.0
Used the Internet or Apps on their cell phone while driving/past 30 days	50.3	48.9	47.1	46.5	54.4	*	42.3	43.4

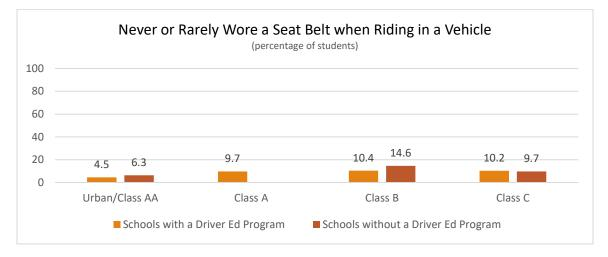
*No students from Class A schools were in this subset

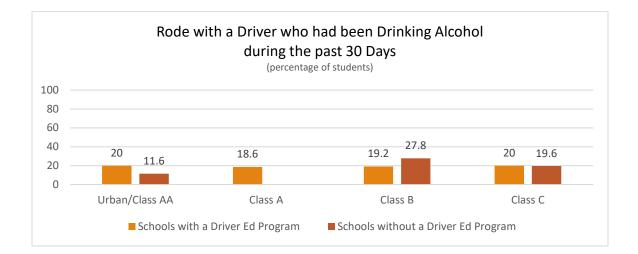


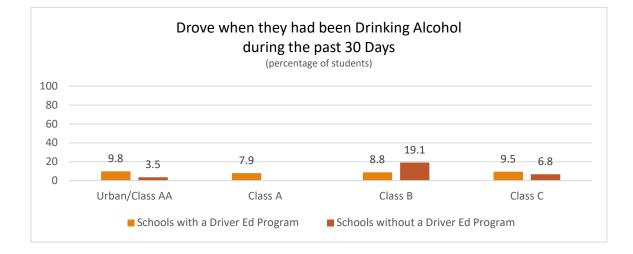


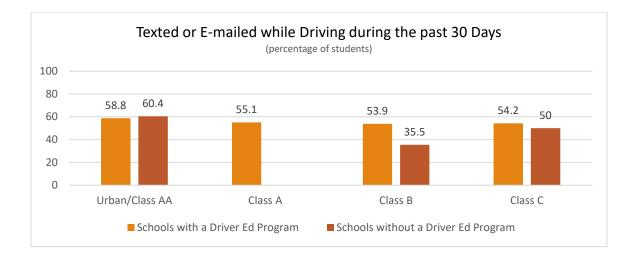


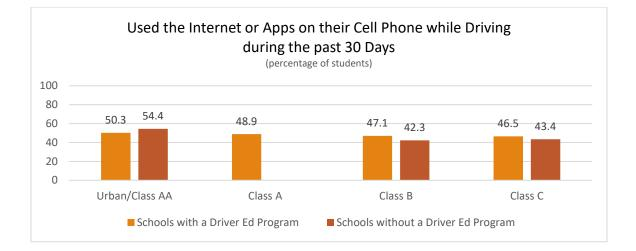
Behavior-Specific Graphs



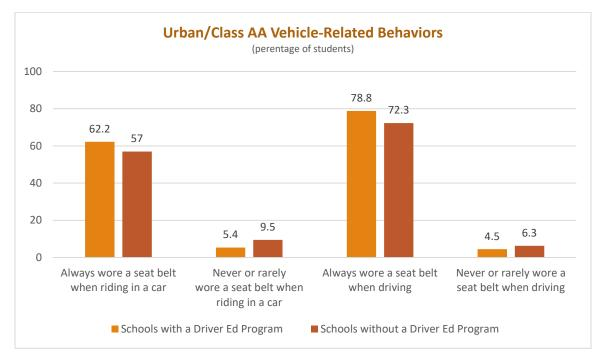


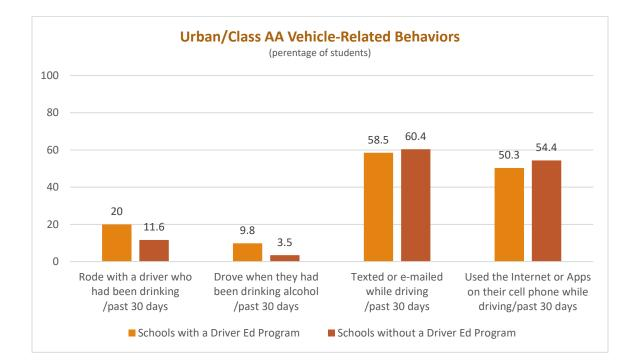


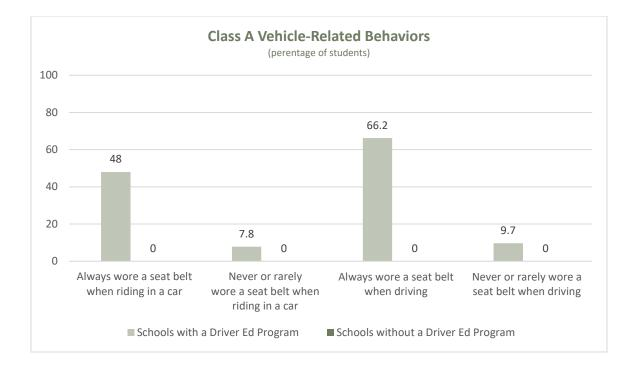


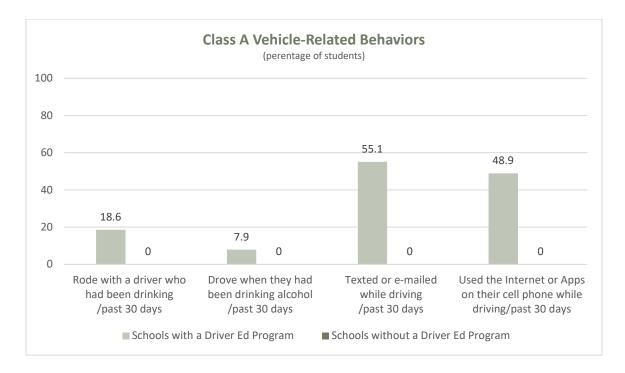


Class-Specific Graphs

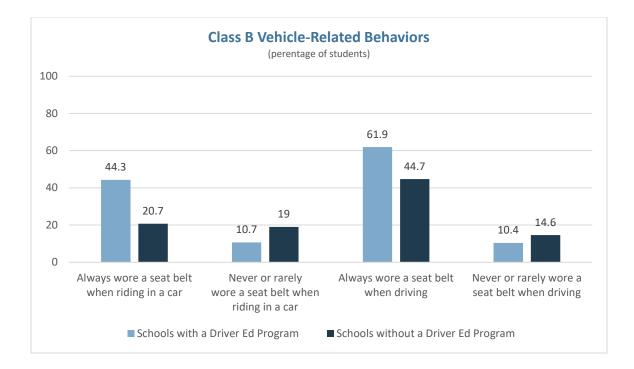


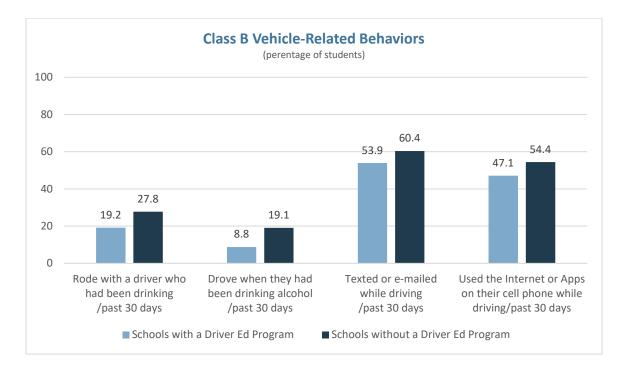


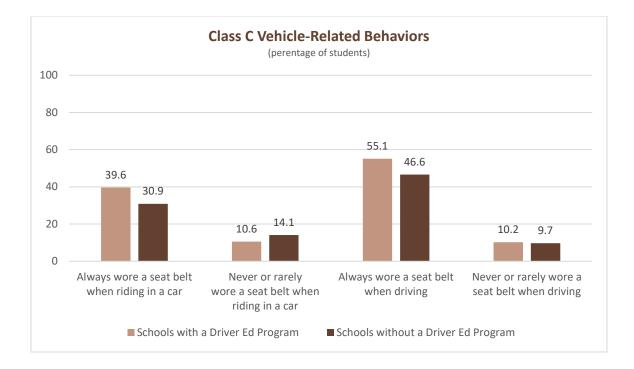


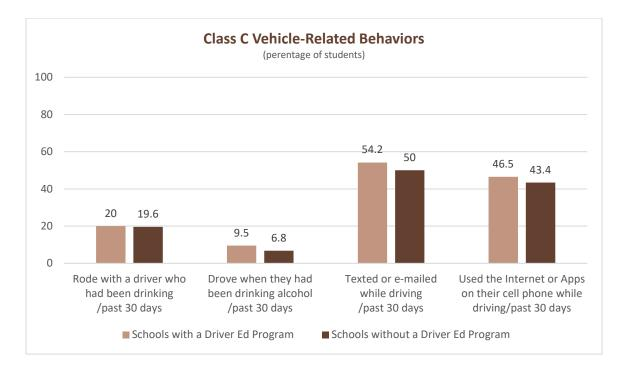


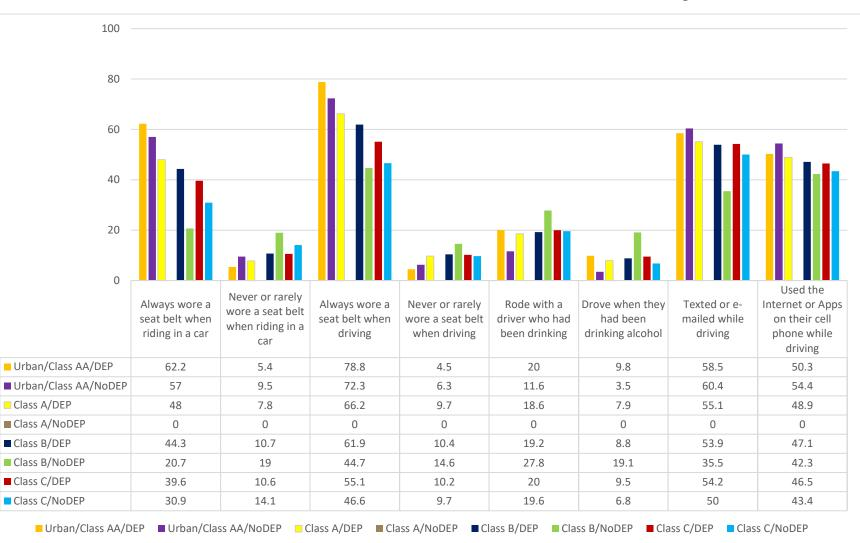
"0" value data indicates there were no students from Class A schools in this subset.











Summation: All Schools – All Vehicle Related Behaviors – Driver Ed Program or Not

DEP – Driver Education Program NoDEP – No Driver Education Program

This document was supported by Cooperative Agreement No. 1U87PS004124 from the U.S. Centers for Disease Control and Prevention (CDC). Its contents are solely the responsibility of the authors and do not necessarily represent the official views of the CDC.

2019 Montana Youth Risk Behavior Survey ~ Montana Office of Public Instruction, Elsie Arntzen, Superintendent